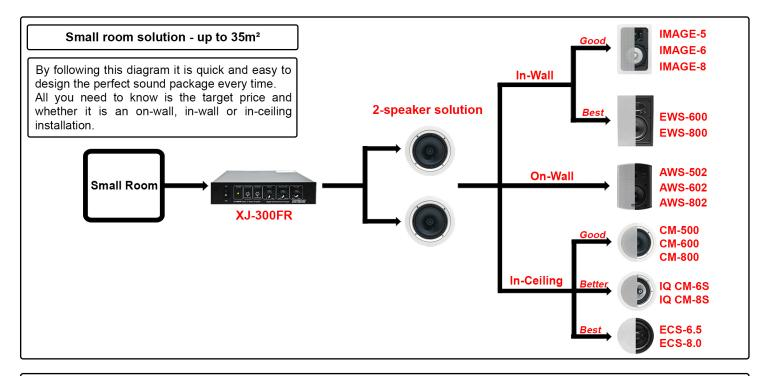
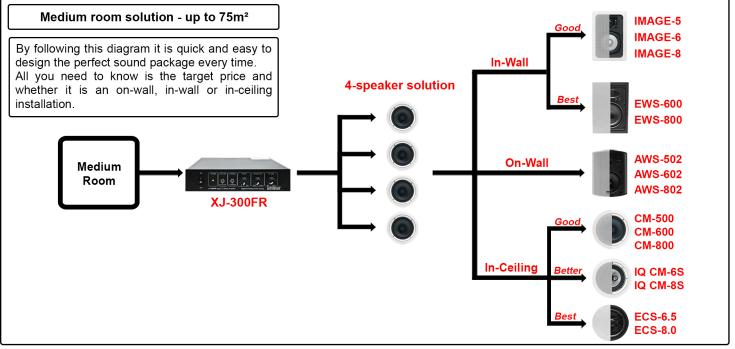
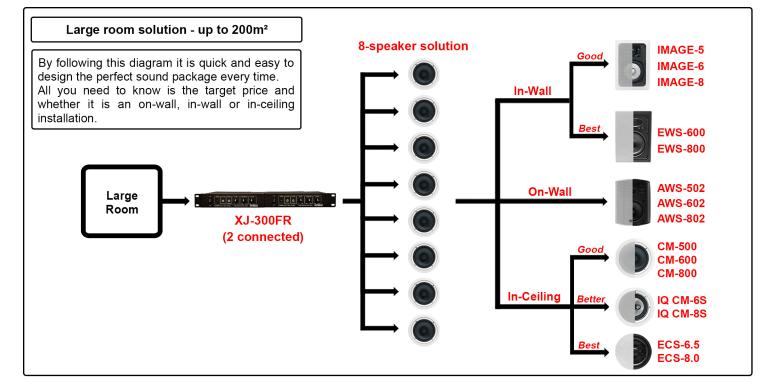
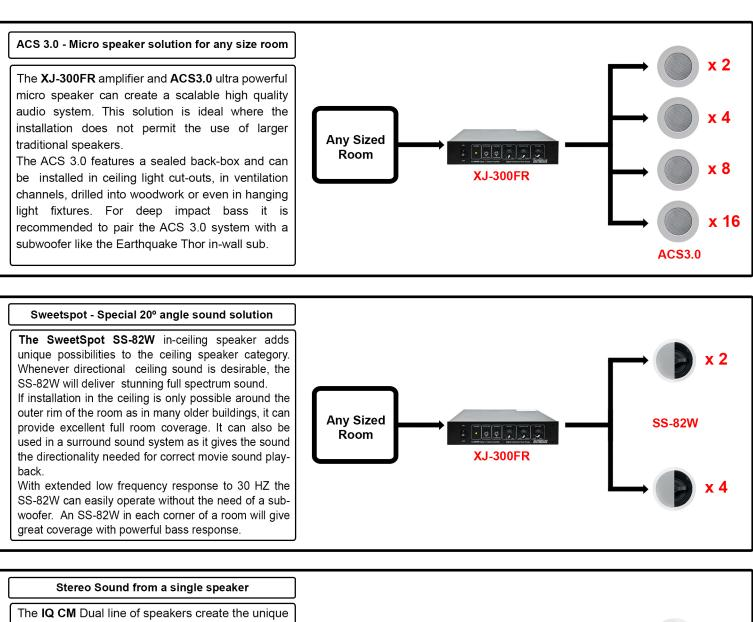


Copyright © 2013 Earthquake Sound, All Rights Reserved.



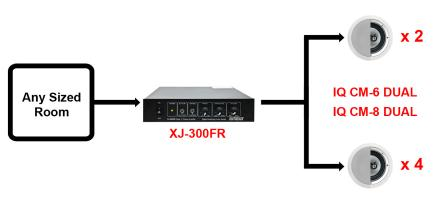






possibility of stereo playback from a single speaker. Its dual tweeter and dual voice coil design plays the full stereo information from two separate channels with a wide and pleasant dispersion. This is ideal for rooms where only one speaker is wanted.

The design also opens up possibilities for many novel implementations: if two separate sound systems are operated in a given area, they can each use one of the inputs on the speaker. If there is a need to have microphone speech overlayed on the music but the line level equipment does not allow for this, the microphone audio can be wired separately to the speaker.



IW-SUB10

## The most powerful In-Wall subwoofer on the market The Thor IW-SUB10 in-wall Subwoofer features a unique sealed box design that is only 9cm deep. It does not load the wall cavity like traditional in-wall subwoofers - it is an easy install with no guesswork on part of the installer. Any Sized Thundering bass down to 20 HZ and discreet • 0 0 0 Room flexible design. Both a metal grill and frames for XJ-300FR fabric grills are provided so a perfect custom integration can be accomplished with no extra expense. The Thor IW-Sub10 can also be mounted in the ceiling or on the underside of furniture.